State Agency for Environment Protection and Forestry under the Government of the Kyrgyz Republic


# Fnancn for ©usta nab e Forest Mana e ent nțe Kyr yz epub c

## **KENENBAEV AZAT**

Tehran, November 12-18, 2011

State Agency for Environment Protection and Forestry under the Government of the Kyrgyz Republic

**Presentation Outline:** 





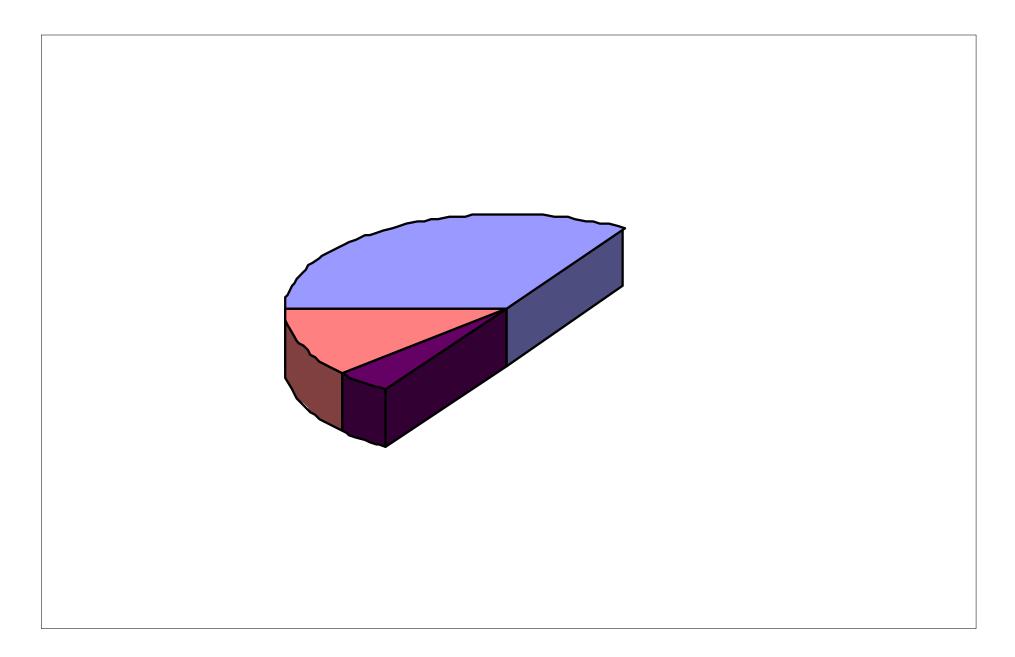


- Total area 199,900 km<sup>2</sup>.
- More than half of Kyrgyzstan lies at an elevation higher than 2,500 m.
- Glaciers and snowfields cover 4% of the national territory.
- Gross hydropower capacity is 15,500 thousand kWs.
- Population is 5,368,000 people of 80 ethnic groups. 65% is rural and 35% urban.
- GDP 4,591.5 million USD.

## **Forest Resources**

- Forest lands (State Forest Fund; SFF) 3,279.3 thousand ha (16 % of the national territory)
- Forest cover 863.6 thousand ha, (4.32 %)
- Non-forest lands 2,147.7 thousand ha.
  - Forest pastures 1,130.5 thousand ha
  - Arable lands 9 thousand ha of arable lands
  - Hayfields 14.8 thousand ha
  - Orchards and gardens 1.2 thousand ha
  - Farmstead 4.5 thousand ha
  - Another part of these non-forest lands includes
    3.2 thousand ha of bogs and marshes, 2.4


#### **Forest Resources**



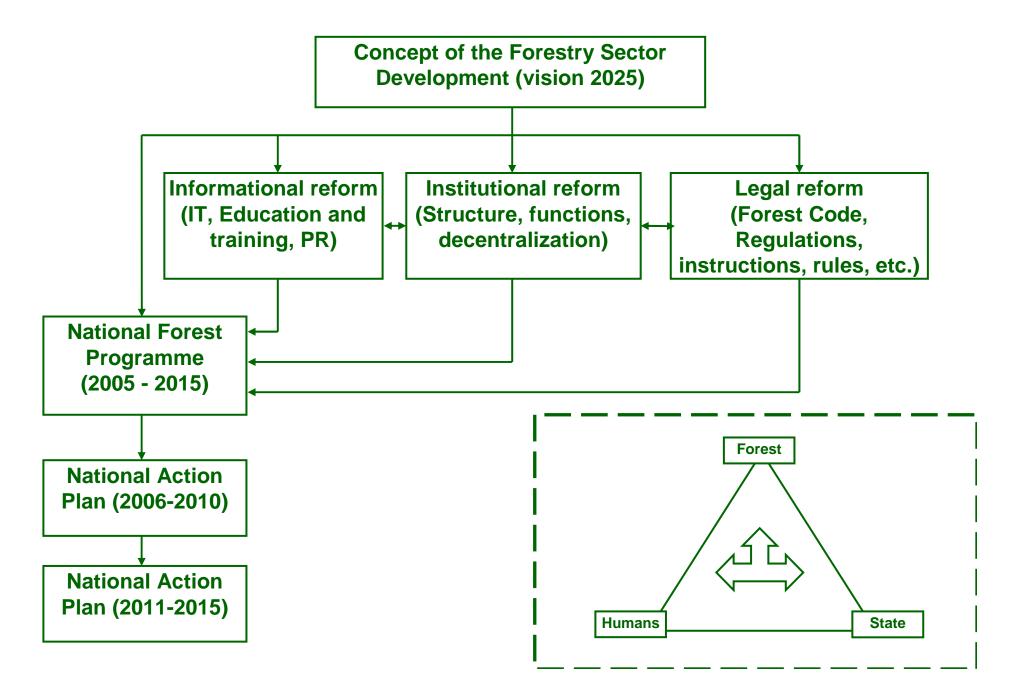
## **Forest Resources**

Species	1000 m <sup>3</sup>	% of the stock		
Spruce	15 333	53.2		
Pine	335	1.2		
Walnut	2 817	9.8		
Birch	344	1.2		
Maple	1 218	4.2		
Elm	276	1		
Poplar	772	2.7		
Fruit	600	2.1		
Other	7 145	24.8		
Total	28 840	100		

Wood stock annual growth – 644,000 m<sup>3</sup>



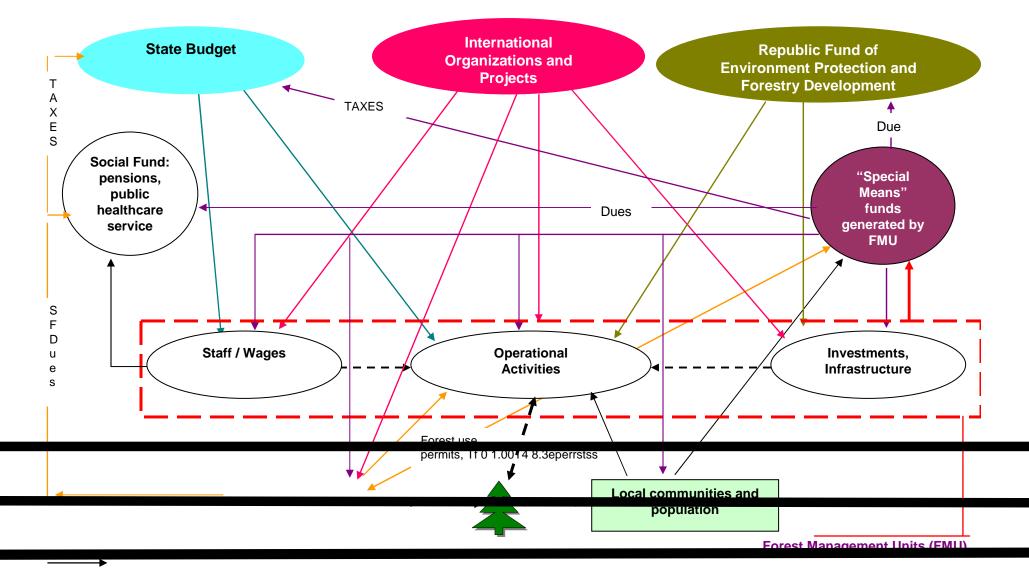
# **National Forest Policy**



# Special means: self generated funds

"special means" : (a) timber sales, (b) collect harvesting residues, (c) leasing forest plots (pastures, recreation), (d) permits to collect NTFPs, (e) penalties on illegal activities. This source funds all expenses: reforestation, nurseries, additional labour required, communal services, transport costs

				2004		2006	2007	2008	2009
Income, thousand USD	734	827	757	1 019	1 237	1 434	1 668	1 716	1 601
Expenses, thousand USD	424	603	848	952	1 043	1 320	1 732	1 659	1 717
Balance, thousand USD	234	234	-91	67	194	114	-64	57	-116
Exchange rate	47.72	48.45	46.94	42.67	41.01	40.16	37.31	36.57	42.89



--->